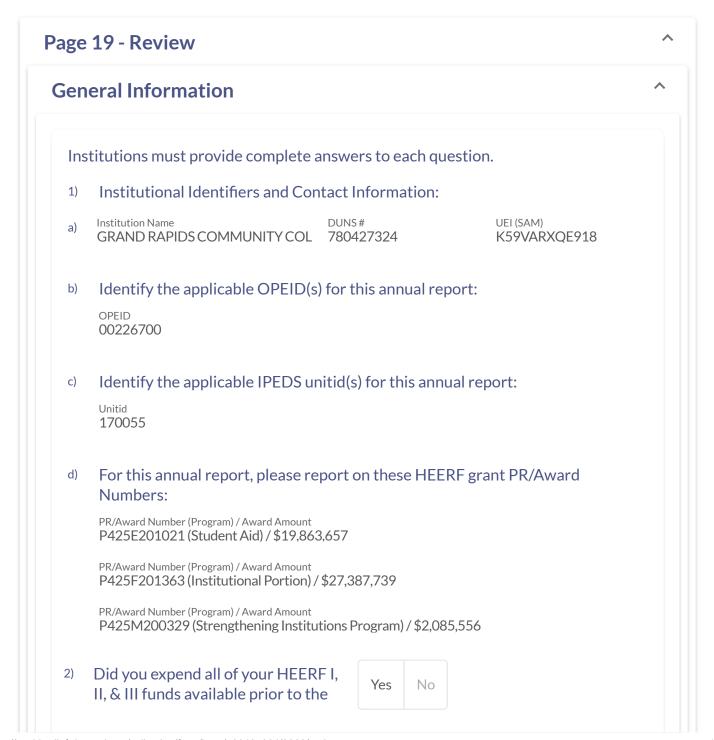


ESF / ESF Reporting / HEER - 780427324 - Year Three - Page 19 - Review

HEER In Progress

# Recipient Reporting Data Collection -Year Three

Last Modified: mchampio@grcc.edu - 3/21/2023, 1:05:10 PM



#### end of the reporting period, making

this your final annual report? If your institution did not expend all available HEERF grant funds by the end of the reporting period, and will not have any HEERF expenditures to report after the current reporting period, please respond "YES" indicating that this will be your final annual report.

#### **Websites**

- 3) Reporting on institution websites:
  - a) HEERF quarterly reporting webpage URL:

Quarterly Reporting URL

https://www.grcc.edu/coronavirus-information/cares-act-reporting\_

b) Student and Institutional Portion Reporting: Provide all active website URLs posted by your campus, or by the institution on behalf of your campus(es), as required by the public posting requirement from the May 13, 2021 notice in the Federal Register<sup>2</sup> for the student and institutional portion including any active URLs that provide archived information.<sup>3</sup>

https://www.grcc.edu/coronavirus-information/cares-act-reporting/cares-act-funding-disbu

Student and Institutional Portion URL

https://www.grcc.edu/coronavirus-information/health-safety-protocols

(https://www2.ed.gov/about/offices/list/ope/heerfquarterlyreport2022.pdf)

### **How Aid Helped**

^

- 4) How has HEERF helped your institution and your students?
  - a) HEERF enabled my institution to continue offering planned programs (i.e., programs of study listed in our course catalog) that were at risk of discontinuation due to pandemic-related factors

Strongly disagree Disagree Neutral Agree Strongly agree N/A Unable to Determine

<sup>&</sup>lt;sup>2</sup>See https://www.federalregister.gov/d/2021-10196

<sup>&</sup>lt;sup>3</sup>Include active landing/portal page(s) for quarterly reporting webpage(s). In addition, report any active quarterly reporting webpage(s) not referenced or linked from landing or portal pages including those that were published prior to quarterly reporting guidance

b) HEERF enabled my institution to keep student net prices similar to prepandemic levels

Strongly disagree Disagree Neutral Agree Strongly agree N/A Unable to Determine

Net price refers to costs covered by students and their families and is calculated by adding tuition, fees, books, supplies, and living costs and subtracting grant and/or scholarship aid (e.g., Pell grants, school-based grants, merit scholarships)

c) HEERF enabled my institution to keep students enrolled by providing them with electronic devices and Internet access

Strongly disagree Disagree Neutral Agree Strongly agree N/A Unable to Determine

d) HEERF enabled my institution to keep students enrolled who were at risk of dropping out due to pandemic-related factors by providing direct financial support to students

Strongly disagree Disagree Neutral Agree Strongly agree N/A Unable to Determine

e) HEERF enabled my institution to keep faculty, staff, employees, and contractors at full salary levels who were at risk of unemployment due to pandemic-related factors

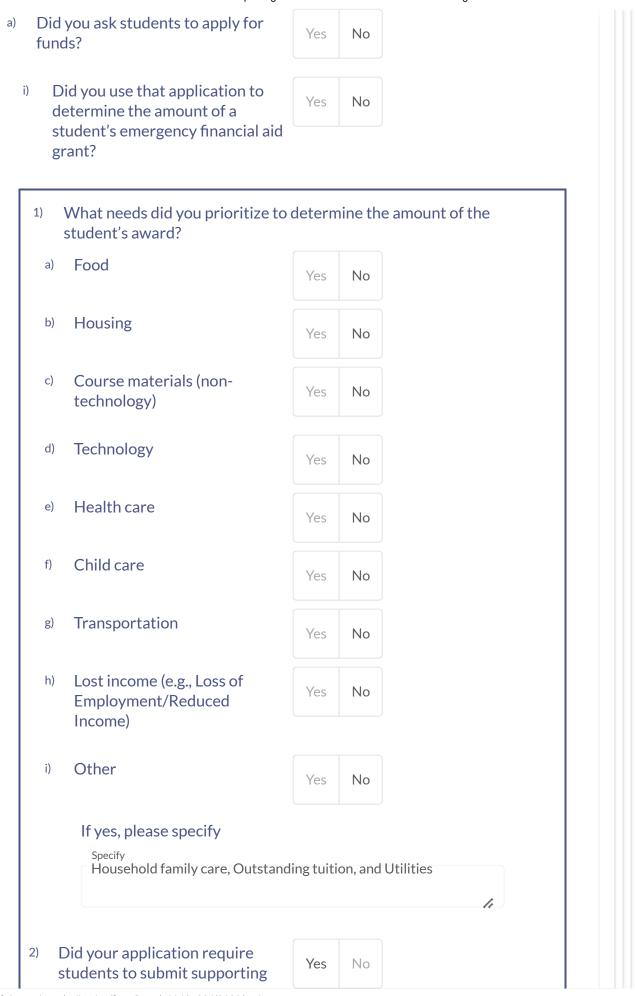
Strongly disagree Disagree Neutral Agree Strongly agree N/A Unable to Determine

f) HEERF enabled my institution to purchase COVID tests, health screening, and the healthcare needed to help students and faculty

Strongly disagree Disagree Neutral Agree Strongly agree N/A Unable to Determine

#### **Aid Determination**

5) How did your institution determine which students received emergency financial aid grants to students and how much each student would receive? Please indicate if any of the following strategies were used at least once during the reporting period



documentation of their needs or difficulty meeting expenses?

b) Did you use any institutional administrative data (pre-existing data that did not come from a HEERF-specific application form) in determining the amount of funds awarded to students?



c) Did your institution use a specific methodology to calculate award amounts that is captured in a flowchart, set of equations, a formula, or other documentation?



Upload PDF/MS Word document instructions, directions, or guidance. Include screenshots of relevant websites

The grantee has uploaded 2 file(s) in response to this question.

File Name	Size	Last Modified
final draft - heerf iii - part 4.docx	819.5 KB	3/8/2023, 2:39:40 PM
heerf iii - part 5 email communication to students 2022-04-04.pdf	162.2 KB	3/8/2023, 2:39:39 PM

# Aid Distribution 6) How did your institution distribute the emergency financial aid grants to students? a) Checks b) Electronic funds transfer / Direct deposit c) Debit cards Yes No Yes No

d) Payment apps

e) Other

Yes No

Yes No

# **Emergency Grants - Guidance**

7) Did your institution provide any instructions, directions, or guidance to students (e.g., FAQs) about the emergency financial aid grants upon disbursement?



Upload PDF/MS Word document instructions, directions, or guidance. Include screenshots of relevant websites

The grantee has uploaded 2 file(s) in response to this question.

File Name	Size	Last Modified
communication to student upon disbursement.docx	23.8 KB	3/8/2023, 2:49:40 PM
grcc emails upon disbursement question 7.docx	12.8 KB	3/8/2023, 2:49:40 PM

#### **Emergency Grants - Counts, Student, and Institution Funds**

- What percentage of students received emergency grants and how much did students receive in emergency grants by fund type and student type?

  Note: Institutions must provide complete answers to each question.
- a) Complete the following table:

When IPEDS definitions apply (categories labeled with "(IPEDS categories)" in the form), use the same category for each student that is used to report to IPEDS. For the second and third annual HEERF reports (reporting on calendar years 2021 and 2022 in early 2022 and early 2023 respectively), if a student is not reported to IPEDS, for example because they are not enrolled for credit in courses that could lead to an award, then report that student under "Students not categorized in IPEDS." In the fourth, and fifth annual HEERF reports "Students not categorized in IPEDS" will no longer be an option in the form and institutions

will need to track all of their students (regardless of if they would be included in IPEDS enrollment counts) and categorize them using the IPEDS classification methodology

**Emergency Financial Aid Grants Awarded to Students**: Report only disbursements related to Emergency Financial Aid Grants including using those grants to satisfy outstanding accounts. Any disbursements unrelated to Emergency Financial Aid Grants should not be included in the reported expenditures

	Undergraduate <sub>6</sub> full-time <sub>8</sub> Pell grant recipients <sub>9</sub>	Undergraduate <sub>6</sub> full-time <sub>8</sub> Non- Pell grant recipients <sub>10</sub>	Undergraduate <sub>6</sub> part-time Pell  grant recipients	Undergraduate <sub>6</sub> part-time Non- Pell grant recipients	f re
Number of Students How many students were enrolled? (unduplicated count for the reporting period)	Number	Number	Number	Number	Nu
	2,051	3,456	3,302	10,539	0
Number of HEERF Student Recipients - Emergency Grants to Students (unduplicated) How many students received HEERF emergency financial aid grants? (unduplicated across all HEERF sections)	Number	Number	Number	Number	Nu
	174	222	339	551	O
HEERF (a)(1) Student Aid Portion Amount Disbursed What was the	Amount	Amount	Amount	Amount	Am
	\$ 95,000.00	\$ 168,691.00	\$ 239,190.00	\$ 493,190.00	\$(

	Undergraduate <sub>6</sub> full-time <sub>8</sub> Pell grant recipients <sub>9</sub>	Undergraduate <sub>6</sub> full-time <sub>8</sub> Non- Pell grant recipients <sub>10</sub>	Undergraduate <sub>6</sub> part-time Pell  grant recipients	Undergraduate <sub>6</sub> part-time Non- Pell grant recipients	G f r€
amount disbursed directly to students as Emergency Financial Aid Grants?					
HEERF (a)(1) Student Aid Portion Amount Disbursed What was the amount of Emergency Financial Aid Grants applied to satisfy student's outstanding account balance upon receiving affirmative written consent from students to do so? If funds were not used for this purpose, report \$0. Include only amounts that benefited students who directly received Emergency		Amount \$0.00	Amount \$0.00	Amount \$ 0.00	Am \$C

	Undergraduate <sub>6</sub> full-time <sub>8</sub> Pell grant recipients <sub>9</sub>	Undergraduate <sub>6</sub> full-time <sub>8</sub> Non- Pell grant recipients <sub>10</sub>	Undergraduate <sub>6</sub> part-time Pell  grant recipients	Undergraduate <sub>6</sub> part-time Non- Pell grant recipients	G f re
Financial Aid Grants.					
HEERF (a)(1) Institutional Portion Amount Disbursed What was the amount disbursed directly to students as Emergency Financial Aid Grants?	Amount \$0.00	Amount \$0.00	Amount \$0.00	Amount \$ 0.00	Am <b>\$</b> (
HEERF (a)(1) Institutional Portion Amount Disbursed What was the amount of Emergency Financial Aid Grants applied to satisfy student's outstanding account balances upon receiving affirmative written consent from students to do so? If funds were not used for this purpose,	Amount \$0.00	Amount \$0.00	Amount \$0.00	Amount \$ 0.00	Am \$ (

		· -			
	Undergraduate <sub>6</sub> full-time <sub>8</sub> Pell grant recipients <sub>9</sub>	Undergraduate <sub>6</sub> full-time <sub>8</sub> Non- Pell grant recipients <sub>10</sub>	Undergraduate <sub>6</sub> part-time Pell  grant recipients	Undergraduate <sub>6</sub> part-time Non- Pell grant recipients	G f re
report \$0.					
Include only					
amounts that					
benefited					
students who					
directly					
received					
Emergency					
Financial Aid					
Grants.					
If funds were used					
to discharge					
account balances					
as lost revenue					
using institutional					
funds without					
affirmative written					
consent, do not					
report here, report					
in 9b as unpaid					
student accounts receivable or other					
student account					
debts.					
GCDL3.					

 $^6\mathrm{For}$  students in both undergraduate and graduate categories, classify as a graduate student.

# **Emergency Grants - (a)(2), (a)(3), and (a)(4) Funds**

What percentage of students received emergency grants and how much did students receive in emergency grants by fund type and student type?

<sup>&</sup>lt;sup>7</sup>Students that are not considered undergraduate or graduate students, for example, non-credit students.

 $<sup>^8 \</sup>mbox{For students}$  who had multiple enrollment intensities, classify as full-time.

 $<sup>^{9}</sup>$ Designate the student as a Pell grant recipient if the student was a Pell grant recipient at any time within the applicable reporting period.

<sup>&</sup>lt;sup>10</sup>Includes non-FAFSA filers.

Note: Institutions must provide complete answers to each question.

#### a) Complete the following table:

When IPEDS definitions apply (categories labeled with "(IPEDS categories)" in the form), use the same category for each student that is used to report to IPEDS. For the second and third annual HEERF reports (reporting on calendar years 2021 and 2022 in early 2022 and early 2023 respectively), if a student is not reported to IPEDS, for example because they are not enrolled for credit in courses that could lead to an award, then report that student under "Students not categorized in IPEDS." In the fourth, and fifth annual HEERF reports "Students not categorized in IPEDS" will no longer be an option in the form and institutions will need to track all of their students (regardless of if they would be included in IPEDS enrollment counts) and categorize them using the IPEDS classification methodology

**Emergency Financial Aid Grants Awarded to Students**: Report only disbursements related to Emergency Financial Aid Grants including using those grants to satisfy outstanding accounts. Any disbursements unrelated to Emergency Financial Aid Grants should not be included in the reported expenditures

	Undergraduate <sub>6</sub> full-time <sub>8</sub> Pell grant recipients <sub>9</sub>	Undergraduate <sub>6</sub> full-time <sub>8</sub> Non- Pell grant recipients <sub>10</sub>	Undergraduate <sub>6</sub> part-time Pell  grant recipients	Undergraduate <sub>6</sub> part-time Non- Pell grant recipients	Grad full-t recip
HEERF (a)(2) Amount Disbursed (HBCUs, TCCUs, MSIs, and SIP) What was the amount disbursed directly to students as Emergency Financial Aid Grants? If funds were not used for this purpose, report \$0.	Amount \$ 0.00	Amount \$ 0.00	Amount \$ 0.00	Amount \$ 0.00	Amount \$ 0.00
HEERF (a)(2) Amount Disbursed (HBCUs, TCCUs, MSIs, and SIP)	Amount \$ 0.00	Amount \$ 0.00	Amount \$ 0.00	Amount \$ 0.00	Amount \$ 0.00

	Undergraduate <sub>6</sub> full-time <sub>8</sub> Pell grant recipients <sub>9</sub>	Undergraduate <sub>6</sub> full-time <sub>8</sub> Non- Pell grant recipients <sub>10</sub>	Undergraduate <sub>6</sub> part-time Pell grant recipients	Undergraduate <sub>6</sub> part-time Non- Pell grant recipients	Gradı full-t recipi
What was					
the amount					
of					
Emergency					
Financial					
Aid Grants					
applied to					
satisfy					
student's					
outstanding					
account					
balances					
upon					
receiving					
affirmative					
written					
consent					
from					
students to					
do so? If					
funds were					
not used					
for this					
purpose,					
report \$0.					
Include					
only					
amounts					
that					
benefited					
students					
who					
directly received					
Emergency Financial					
Aid Grants.					
If funds were					
used to					

	Undergraduate <sub>6</sub> full-time <sub>8</sub> Pell grant recipients <sub>9</sub>	Undergraduate <sub>6</sub> full-time <sub>8</sub> Non- Pell grant recipients <sub>10</sub>	Undergraduate <sub>6</sub> part-time Pell  grant recipients	Undergraduate <sub>6</sub> part-time Non- Pell grant recipients	Gradı full-t recipi
discharge					
account					
balances as lost					
revenue using					
institutional					
funds without					
affirmative					
written consent,					
do not report					
here, report in 9b					
as unpaid					
student accounts					
receivable or					
other student					
account debts.					

<sup>6</sup>For students in both undergraduate and graduate categories, classify as a graduate student.

# **Emergency Grants - Min/Max, Calculated Totals, and Averages**

- ^
- What percentage of students received emergency grants and how much did students receive in emergency grants by fund type and student type?

  Note: Institutions must provide complete answers to each question.
- a) Complete the following table:

When IPEDS definitions apply (categories labeled with "(IPEDS categories)" in the form), use the same category for each student that is used to report to IPEDS. For the second and third annual HEERF reports (reporting on calendar years 2021 and 2022 in early 2022 and early 2023 respectively), if a student is not reported to IPEDS, for example because they are not enrolled for credit in courses that could lead to an

<sup>&</sup>lt;sup>7</sup>Students that are not considered undergraduate or graduate students, for example, non-credit students.

<sup>&</sup>lt;sup>8</sup>For students who had multiple enrollment intensities, classify as full-time.

<sup>&</sup>lt;sup>9</sup>Designate the student as a Pell grant recipient if the student was a Pell grant recipient at any time within the applicable reporting period.

<sup>&</sup>lt;sup>10</sup>Includes non-FAFSA filers.

<sup>&</sup>lt;sup>13</sup>Do NOT include funds from the Institutional Resilience and Expanded Postsecondary Opportunity (IREPO) funds as part of this annual performance report.

award, then report that student under "Students not categorized in IPEDS." In the third, fourth, and fifth annual HEERF reports "Students not categorized in IPEDS" will no longer be an option in the form and institutions will need to track all of their students (regardless of if they would be included in IPEDS

enrollment counts) and categorize them using the IPEDS classification methodology Emergency Financial Aid Grants Awarded to Students: Report only disbursements related to Emergency Financial Aid Grants including using those grants to satisfy outstanding accounts. Any disbursements unrelated to Emergency Financial Aid Grants should not be included in the reported expenditures

	Undergraduate <sub>6</sub> full-time <sub>8</sub> Pell grant recipients <sub>9</sub>	Undergraduate <sub>6</sub> full-time <sub>8</sub> Non- Pell grant recipients <sub>10</sub>	Undergraduate <sub>6</sub> part-time Pell  grant recipients	Undergraduate <sub>6</sub> part-time Non- Pell grant recipients	Gradu full-ti recipio
Minimum and maximum award Minimum (non-zero amount) combined (combined across HEERF funds) amount awarded to any one student who received any HEERF funds.	Amount \$ 500.00	Amount \$ 191.00	Amount \$ 190.00	Amount \$ 190.00	Amount \$ 0.00
Minimum and maximum award Maximum combined (combined across HEERF funds) amount awarded to any one student	Amount \$ 2,500.00	Amount \$ 2,500.00	Amount \$ 2,500.00	Amount \$ 2,500.00	Amount \$0.00

	Undergraduate <sub>6</sub> full-time <sub>8</sub> Pell grant recipients <sub>9</sub>	Undergraduate <sub>6</sub> full-time <sub>8</sub> Non- Pell grant recipients <sub>10</sub>	Undergraduate <sub>6</sub> part-time Pell  grant recipients	Undergraduate <sub>6</sub> part-time Non- Pell grant recipients	Gradu full-ti recipie
who received any HEERF funds.					
HEERF Amount of Grants Disbursed What was the amount of grants disbursed to students through all HEERF funds?	Amount \$95,000.00	Amount \$168,691.00	Amount \$239,190.00	Amount \$493,190.00	Amount \$0.00
Average HEERF Amount Awarded Among students who received HEERF emergency financial aid grants, what was the average award amount per student?	Amount \$545.98	Amount \$759.87	Amount \$705.58	Amount \$895.08	Amount

 $<sup>^6\</sup>mathrm{For}$  students in both undergraduate and graduate categories, classify as a graduate student.

<sup>7</sup>Students that are not considered undergraduate or graduate students, for example, non-credit students.

<sup>8</sup>For students who had multiple enrollment intensities, classify as full-time.

<sup>9</sup>Designate the student as a Pell grant recipient if the student was a Pell grant recipient at any time within the applicable reporting period.

<sup>10</sup>Includes non-FAFSA filers.

#### **Emergency Grants - Title IV**

- What percentage of students received emergency grants and how much did students receive in emergency grants by fund type and student type?

  Note: Institutions must provide complete answers to each question.
- b) Among the students enrolled in your institution, how many were NOT Title IV eligible throughout their enrollment during the reporting period?

  Enrolled Students Not Eligible 8,384

Based on the Department's Final Regulations issued on May 14, 2021 (86 FR 26608, available at https://www.federalregister.gov/d/2021-10190), students are not required to be eligible for Title IV student financial aid in order to receive HEERF emergency financial aid grants. Title IV eligibility for this question is based on the number of students for whom the institution has received an Institutional Student Information Record (ISIR) plus the number of students who completed any alternative form developed by the institution. In reporting these data, students should be classified as Title IV eligible if they were determined to be Title IV eligible at any point during the reporting period.

- The percentage of students enrolled in your institution who were NOT Title IV eligible throughout their enrollment during the reporting period is Percentage of Enrolled Students Not Eligible 43.33%
- c) Among students who received emergency financial aid grants, how many were NOT Title IV eligible throughout their enrollment during the reporting period?

  Students Not Eligible Who Received Grants
  172
  - i) The percentage of students who received emergency financial aid grants who were not Title IV eligible throughout their enrollment during the reporting period is

Percentage of Students Not Eligible Who Received Grants 13.37%

#### **Emergency Grants - Race/Ethnicity**

- What percentage of students received emergency grants and how much did students receive in emergency grants by fund type and student type?

  Note: Institutions must provide complete answers to each question.
- d) What number of students were enrolled, what number received emergency grants, and how much grant aid did the students receive by IPEDS race/ethnicity categories?

Race/Ethnicity (IPEDS categories)	Enrolled student count (unduplicated)	Number of students who received at least one Emergency Financial Aid Grant (unduplicated)	What was the total amount of Emergency Financial Aid Grants disbursed to students through all HEERF funds?	Average HEERF Amount Awarded
American Indian	Count	Number	Amount	Amount
or Alaska Native	103	5	\$ 6,500.0C	\$1,300.00
Asian	Count	Number	Amount	Amount
	798	50	\$35,000.C	\$700.00
Black or African	Count	Number	Amount	Amount
American	1,829	260	\$ 233,690	\$898.81
Hispanic/Latino	Count	Number	Amount	Amount
	3,014	226	\$ 172,690	\$764.12
Native Hawaiian or Other Pacific Islander	Count 19	Number 2	Amount \$ 1,000.0C	Amount \$500.00
White	Count	Number	Amount	Amount
	11,937	601	\$436,191	\$725.78

Two or more races	Count	Number	Amount	Amount
	640	55	\$ 51,500.C	\$936.36
Race/ethnicity unknown	Count	Number	Amount	Amount
	959	77	\$ 54,500.C	\$707.79
Nonresident alien	Count	Number	Amount	Amount
	49	10	\$ 5,000.0C	\$500.00
Students not categorized in IPEDS	Count O	Number O	Amount \$0.00	Amount

# **Emergency Grants - Gender and Age**

- ^
- What percentage of students received emergency grants and how much did students receive in emergency grants by fund type and student type?

  Note: Institutions must provide complete answers to each question.
  - e) What number of students were enrolled, what number received emergency grants, and how much grant aid did the students receive by IPEDS gender categories?

Gender/Age (IPEDS categories)	Enrolled student count (unduplicated)	Number of students who received at least one Emergency Financial Aid Grant (unduplicated)	What was the total amount of grants disbursed to students through all HEERF funds?	Average HEERF Amount Awarded
Men	Count	Number	Amount	Amount
	8,351	376	\$ 301,381	\$801.55
Women	Count	Number	Amount	Amount
	10,997	910	\$ 694,690	\$763.40

Students not	Count	Number	Amount	
categorized in	0	0	\$ 0.00	Amount
IPEDS				

f) What number of students were enrolled, what number received emergency grants and how much grant aid did the students receive by IPEDS age categories?

Institutions should follow IPEDS Fall enrollment guidelines (https://nces.ed.gov/ipeds/use-the-data/survey-components/8/fall-enrollment) for when to capture a student's age. For example, institutions operating on a traditional academic year calendar (semester, trimester, quarter, or 4-1-4) report Fall enrollment as of the institution's official fall reporting date or October 15. Institutions operating on a calendar that differs by program or that enrolls students on a continuous basis (referred to as program reporters) report Fall enrollment as students enrolled any time during the period August 1 and October 31.

Ages 25 and older	Count	Number	Amount	Amount
	6,088	649	\$ 516,190	\$795.36
Ages 24 and younger	Count	Number	Amount	Amount
	13,260	637	\$479,881	\$753.35
Age not available in administrative records (e.g., IPEDS, FAFSA, etc.)	Count O	Number O	Amount \$ 0.00	Amount

#### **Institutional Expenditures**

- 9) Institutional expenditures
- a) Provide the total amount of HEERF funds expended during the reporting period on each of the following categories:

Providing additional Emergency Financial Aid Grants to students.

Amount in (a)(1) institutional d... Amount in (a)(2) dollars, if appli... Amount in (a)(3) dollars, if appli... \$0.00 \$0.00

Using Emergency Financial Aid Grants to cover student outstanding account balances for costs such as debt forgiveness, room, board, tuition, or fees.  Amount in (a)(1) institutional d	Explanatory Notes		,
Amount in (a)(1) institutional d Amount in (a)(2) dollars, if appli \$0.00  Explanatory Notes  Amount in (a)(1) institutional d \$0.00  Explanatory Notes  Amount in (a)(2) dollars, if appli \$0.00  Explanatory Notes  Amount in (a)(3) dollars, if appli \$0.00  Explanatory Notes  Amount in (a)(1) institutional d \$0.00  Explanatory Notes  Amount in (a)(2) dollars, if appli \$0.00  Explanatory Notes  Covering the cost of providing additional technology hardware to students, such as laptops or tablets, or covering the added cost of technology fees.  Amount in (a)(1) institutional d \$0.00  Explanatory Notes  Covering the cost of providing additional technology hardware to students, such as laptops or tablets, or covering the added cost of technology fees.  Amount in (a)(1) institutional d \$0.00  Explanatory Notes  Covering the cost of high-speed internet to students or faculty to transition to an online environment.  Amount in (a)(1) institutional d \$0.00  Amount in (a)(2) dollars, if appli \$0.00  Amount in (a)(3) dollars, if appli \$0.00  Amount in (a)(1) institutional d \$0.00  Amount in (a)(2) dollars, if appli \$0.00  Amount in (a)(3) dollars, if appli \$0.00			li .
Explanatory Notes  Indirect cost recovery/facilities and administrative costs charged on the grants.  Amount in (a)(1) institutional d Amount in (a)(2) dollars, if appli \$0.00  Explanatory Notes  Covering the cost of providing additional technology hardware to students, such as laptops or tablets, or covering the added cost of technology fees.  Amount in (a)(1) institutional d Amount in (a)(2) dollars, if appli \$0.00  Explanatory Notes  Providing or subsidizing the costs of high-speed internet to students or faculty to transition to an online environment.  Amount in (a)(1) institutional d Amount in (a)(2) dollars, if appli Amount in (a)(3) dollars, if appli \$0.00  Amount in (a)(1) institutional d Amount in (a)(2) dollars, if appli Amount in (a)(3) dollars, if appli Amount in (a)(3) dollars, if appli \$0.00	account balances for co		
Indirect cost recovery/facilities and administrative costs charged on the grants.  Amount in (a)(1) institutional d Amount in (a)(2) dollars, if appli \$0.00			Amount in (a)(3) dollars, if appli \$0.00
The grants.  Amount in (a)(1) institutional d  Amount in (a)(2) dollars, if appli  \$0.00  Amount in (a)(3) dollars, if appli  \$0.00  Explanatory Notes  Covering the cost of providing additional technology hardware to students, such as laptops or tablets, or covering the added cost of echnology fees.  Amount in (a)(1) institutional d  Amount in (a)(2) dollars, if appli  \$0.00  Explanatory Notes  Providing or subsidizing the costs of high-speed internet to students or faculty to transition to an online environment.  Amount in (a)(1) institutional d  Amount in (a)(2) dollars, if appli  Amount in (a)(3) dollars, if appli  \$0.00	Explanatory Notes		h
Explanatory Notes  Covering the cost of providing additional technology hardware to students, such as laptops or tablets, or covering the added cost of sechnology fees.  Amount in (a)(1) institutional d  Amount in (a)(2) dollars, if appli  Amount in (a)(3) dollars, if appli  Explanatory Notes  Providing or subsidizing the costs of high-speed internet to students or faculty to transition to an online environment.  Amount in (a)(1) institutional d  Amount in (a)(2) dollars, if appli  Amount in (a)(3) dollars, if appli  \$0.00	•	facilities and administra	tive costs charged on
Covering the cost of providing additional technology hardware to students, such as laptops or tablets, or covering the added cost of technology fees.  Amount in (a)(1) institutional d  5 543,546.88  Amount in (a)(2) dollars, if appli  Explanatory Notes  Providing or subsidizing the costs of high-speed internet to students or faculty to transition to an online environment.  Amount in (a)(1) institutional d  Amount in (a)(2) dollars, if appli  Amount in (a)(3) dollars, if appli			Amount in (a)(3) dollars, if appli \$ 0.00
Explanatory Notes  Providing or subsidizing the costs of high-speed internet to students or faculty to transition to an online environment.  Amount in (a)(1) institutional d  Amount in (a)(2) dollars, if appli  \$0.00  Amount in (a)(3) dollars, if appli  Amount in (a)(3) dollars, if appli  Amount in (a)(1) institutional d  Amount in (a)(2) dollars, if appli  Amount in (a)(3) dollars, if appli	Explanatory Notes		li
Explanatory Notes  Providing or subsidizing the costs of high-speed internet to students or faculty to transition to an online environment.  Amount in (a)(1) institutional d  Amount in (a)(2) dollars, if appli  Amount in (a)(3) dollars, if appli  50.00  \$0.00	tudents, such as lapto		
Providing or subsidizing the costs of high-speed internet to students or faculty to transition to an online environment.  Amount in (a)(1) institutional d Amount in (a)(2) dollars, if appli Amount in (a)(3) dollars, if appli. \$0.00 \$0.00			
or faculty to transition to an online environment.  Amount in (a)(1) institutional d Amount in (a)(2) dollars, if appli Amount in (a)(3) dollars, if appli. \$0.00 \$0.00	Explanatory Notes		h
\$0.00 \$0.00		•	
Explanatory Notes			Amount in (a)(3) dollars, if appli \$ 0.00
	Explanatory Notes		

Subsidizing off-campus housing costs due to dormitory closures or decisions to limit housing to one student per room; subsidizing housing costs to reduce housing density; paying for hotels or other off-campus housing for students who need to be isolated; paying travel expenses for students who need to leave campus early due to coronavirus infections or campus interruptions.

Amount in (a)(1) institutional d... \$0.00

Amount in (a)(2) dollars, if appli... \$ 0.00

Amount in (a)(3) dollars, if appli... \$ 0.00

10

1

1

**Explanatory Notes** 

Subsidizing food service to reduce density in eating facilities, to provide pre-packaged meals, or to add hours to food service operations to accommodate social distancing.

Amount in (a)(1) institutional d... \$0.00

Amount in (a)(2) dollars, if appli... \$0.00

Amount in (a)(3) dollars, if appli... \$0.00

**Explanatory Notes** 

Costs related to operating additional class sections to enable social distancing, such as those for hiring more instructors and increasing campus hours of operations.

Amount in (a)(1) institutional d... \$0.00

Amount in (a)(2) dollars, if appli... \$ 0.00

Amount in (a)(3) dollars, if appli... \$0.00

**Explanatory Notes** 

#### Construction, Renovation, and Real Property Projects.

The Consolidated Appropriations Act, 2022 (P.L. 117-103), signed into law by President Biden on March 15, 2022, expanded the allowable uses of funds for IHEs that received funds under the HEERF (a)(2) programs (ALN 84.425J; T84.425K; 84.425L; 84.425M). Specifically, IHEs that received HEERF (a)(2) grant funds now may expend them on the acquisition of real property, renovations, or construction related to preventing, preparing for, and responding to the coronavirus. Before commencing any renovations, construction, or real property projects supported by HEERF (a) (2) grant funds, grantees must receive approval for the project from the Department. Include in explanatory notes, title(s) of construction, renovation, and real property projects.

Amount in (a)(2) dollars, if applicable \$0.00

Purchasing, leasing, or renting additional instructional equipment and supplies (such as laboratory equipment or computers) to reduce the number of students sharing equipment or supplies during a single class period and to provide time for disinfection between uses.

Amount in (a)(1) institutional d... \$ 105,555.96

Amount in (a)(2) dollars, if appli... \$0.00

Amount in (a)(3) dollars, if appli... \$0.00

11

1

1

**Explanatory Notes** 

Purchasing faculty and staff training in online instruction; or paying additional funds to staff who are providing training in addition to their regular job responsibilities.

Amount in (a)(1) institutional d... \$0.00

Amount in (a)(2) dollars, if appli... \$0.00

Amount in (a)(3) dollars, if appli...

\$0.00

**Explanatory Notes** 

Purchasing, leasing, or renting additional equipment or software to enable distance learning, or upgrading campus wi-fi access or extending open networks to parking lots or public spaces, etc.

Amount in (a)(1) institutional d... \$586,525.43

Amount in (a)(2) dollars, if appli... \$0.00

Amount in (a)(3) dollars, if appli... \$0.00

**Explanatory Notes** 

Implementing evidence-based practices to monitor and suppress coronavirus in accordance with public health guidelines.

Include campus safety and operations activities here. To the extent that campus safety and operations were not evidence-based, describe those activities in the explanatory notes field.

\$0.00

Amount in (a)(1) institutional d... \$4,162,366.73

Amount in (a)(2) dollars, if appli...

Amount in (a)(3) dollars, if appli...

\$0.00

**Explanatory Notes** 1 Conducting direct outreach to financial aid applicants about the opportunity to receive a financial aid adjustment due to the recent unemployment of a family member or independent student, or other circumstances, described in section 479A of the Higher Education Act of 1965. Amount in (a)(1) institutional d... Amount in (a)(2) dollars, if appli... Amount in (a)(3) dollars, if appli... \$0.00 \$0.00 \$0.00 **Explanatory Notes** 11 Replacing lost revenue from all sources. Please see the Department's HEERF Lost Revenue FAQs (March 19, 2021) for more information regarding what may be appropriately included in an estimate of lost revenue. Amount in (a)(1) institutional d... Amount in (a)(2) dollars, if appli... Amount in (a)(3) dollars, if appli... \$ 2,693,984.00 \$217,861.00 \$0.00 **Explanatory Notes** Enrollment declines and parking revenue. 1 Other Uses of (a)(1) Institutional Portion funds. Amount in (a)(1) institutional d... \$29,864.00 **Explanatory Notes** Campus payroll 1 Other uses of (a)(2) or (a)(3) funds, if applicable. Amount in (a)(2) dollars, if appli... Amount in (a)(3) dollars, if appli... \$ 200.00 \$0.00 **Explanatory Notes** Vaccine Incentives 11

#### Annual Institutional Expenditures for each Program

Amount in (a)(1) institutional d... \$8,121,843.00

Amount in (a)(2) dollars, if appli... \$218,061.00

Amount in (a)(3) dollars, if appli...

\$0.00

#### **Total of Institutional Annual Expenditures**

Amount in all institutional dollars \$8,339,904.00

#### **Lost Revenue**

^

b) Estimate how much of the lost revenue reported above came from revenue lost from each of the following sources:

These categories are the categories described in Question 3 of the HEERF Lost Revenue FAQs (March 19, 2021, available at https://www2.ed.gov/about/offices/list/ope/heerflostrevenuefaqs.pdf).

Academic Resources

Estimated Amount \$ 0.00

Unpaid student accounts

receivable or other student account

(including tuition, fees, and

debts

institutional charges)

Estimated Amount \$ 0.00

Room and board

Estimated Amount \$ 0.00

Enrollment declines, including

reduced

tuition, fees, and institutional

charges

Estimated Amount \$ 2,369,003.00

Supported research

Estimated Amount \$ 0.00

Summer terms and camps

Estimated Amount \$ 0.00

Auxiliary services sources

Estimated Amount \$ 0.00

Cancelled ancillary events

Estimated Amount \$ 0.00

Disruption of food service

Estimated Amount \$ 0.00

Dormitory services

Childcare services

Use of facilities or venues, including

Bookstore revenue

**Estimated Amount Estimated Amount Estimated Amount** external events \$0.00 \$0.00 \$0.00 such as weddings, receptions, or conferences (other than facilities associated with sectarian instruction or religious worship) **Estimated Amount** \$0.00 Parking revenue **Royalties** Other operating Lease revenue revenue Estimated Amount **Estimated Amount Estimated Amount** \$542,842.00 \$0.00 \$0.00 **Estimated Amount** \$0.00 Total (a)(1) lost Total (a)(2) lost Total (a)(3) lost **TOTAL LOST** revenue funds revenue funds revenue funds **REVENUE HEERF** \$2,693,984.00 \$217,861.00 \$0.00 \$2,911,845.00 Estimated amounts need to sum to amounts reported in 9a Briefly describe the "other operating revenue" reported above: **Brief description** NA 1

#### **Enrollment - Academic**

10) Provide the unduplicated count of students who were enrolled at least once as a degree/certificate seeking student within the reporting period and their enrollment status at the end reporting period. The three statuses (completed,

withdrawn, and still enrolled) need to add up to the total number of students enrolled

# Enrollment status for all degree/certificate-seeking students for the current reporting period

a) Complete the following table for the applicable reporting period

	Number of degree/certificate seeking students	Number of degree/certificate seeking students who completed a program at your institution during the reporting period	Number degree/certi seeking sturn who did remove the report period but still enrolle your institu (i.e., las enrollme record at the of the report period is newithdraw record is new the record
Academic level UNDERGRADUATE STUDENTS For students in both undergraduate and graduate categories, classify as a graduate student	Number	Number	Number
	19,348	1,533	8,814
Academic level GRADUATE STUDENTS For students in both undergraduate and graduate categories, classify as a graduate student	Number	Number	Number
	O	0	0
Pell grant status (undergraduates only) PELL GRANT RECIPIENTS Designate the student as a Pell grant recipient if the student was a Pell grant recipient at any time	Number	Number	Number
	5,353	459	2,772

within the applicable reporting period			
Pell grant status (undergraduates only) NON-PELL GRANT RECIPIENTS Designate the student as a Pell grant recipient if the student was a Pell grant recipient at any time within the applicable reporting period	Number	Number	Number
	13,995	1,074	6,042
Enrollment intensity PART-TIME For students who had multiple enrollment intensities, classify as full-time	Number	Number	Number
	13,841	847	5,670
Enrollment intensity FULL-TIME For students who had multiple enrollment intensities, classify as full-time	Number	Number	Number
	5,507	686	3,144

# **Enrollment - Race**

10) Provide the unduplicated count of students who were enrolled at least once as a degree/certificate seeking student within the reporting period and their enrollment status at the end reporting period. The three statuses (completed, withdrawn, and still enrolled) need to add up to the total number of students enrolled.

Enrollment status for all degree/certificate-seeking students for the current reporting period

a) Complete the following table for the applicable reporting period

	Number of degree/certificate seeking students	Number of degree/certificate seeking students who completed a program at your institution during the reporting period	Number of degree/certif seeking stud who did no complete duthe report period but vostill enrolle your institu (i.e., last enrollmer record at the of the report period is now withdraw record at the of the report period is now withdraw record at the of the report period is now withdraw record at the of the report period is now withdraw record at the of the report period is now withdraw record at the of the report period is now withdraw record at the of the report period is now withdraw record at the of the report period is now withdraw record at the other period is now with
Race/ethnicity (IPEDS categories)  AMERICAN INDIAN OR ALASKA NATIVE	Number	Number	Number
	103	10	50
Race/ethnicity (IPEDS categories) ASIAN	Number	Number	Number
	798	49	349
Race/ethnicity (IPEDS categories) BLACK OR AFRICAN AMERICAN	Number	Number	Number
	1,829	128	782
Race/ethnicity (IPEDS categories) HISPANIC/LATINO	Number	Number	Number
	3,014	189	1,530
Race/ethnicity (IPEDS categories) NATIVE HAWAIIAN OR OTHER PACIFIC ISLANDER	Number	Number	Number
	19	O	9
Race/ethnicity (IPEDS categories)	Number	Number	Number
	11,937	1,036	5,302

	pg	21 10di 111100 1 dgo 10	
WHITE			
Race/ethnicity (IPEDS categories) TWO OR MORE RACES	Number	Number	Number
	640	25	309
Race/ethnicity (IPEDS categories) RACE/ETHNICITY UNKNOWN	Number	Number	Number
	959	92	453
Race/ethnicity (IPEDS categories) NONRESIDENT ALIEN	Number	Number	Number
	49	4	30
	1	1	

# Enrollment - Gender/Age

10) Provide the unduplicated count of students who were enrolled at least once as a degree/certificate seeking student within the reporting period and their enrollment status at the end reporting period. The three statuses (completed, withdrawn, and still enrolled) need to add up to the total number of students enrolled.

# Enrollment status for all degree/certificate-seeking students for the current reporting period

a) Complete the following table for the applicable reporting period

	Number of degree/certificate seeking students	Number of degree/certificate seeking students who completed a program at your institution during the reporting period	Number o degree/certifi seeking stude who did no complete dui the reportii period but w still enrolled your institut (i.e., last enrollmen record at the of the report period is no withdraw rec
Gender (IPEDS categories) WOMEN	Number	Number	Number
	10,997	854	4,990
Gender (IPEDS categories) MEN	Number	Number	Number
	8,351	679	3,824
Age (IPEDS categories) AGES 25 AND OLDER	Number	Number	Number
	6,088	790	2,462
Age (IPEDS categories) AGES 24 AND YOUNGER	Number	Number	Number
	13,260	743	6,352
Age (IPEDS categories) AGE NOT AVAILABLE IN ADMINISTRATIVE RECORDS (E.G., IPEDS, FAFSA, ETC.)	Number	Number	Number
	O	0	O

#### **FTE Positions**

11) Provide the number of full-time equivalent (FTE) positions as of the listed reporting dates by IPEDS categories. (The number of FTE positions includes all staff regardless of whether the position is funded by Federal, State, local, or other funds—including instructional and non-instructional staff and contractors—and equals the sum of the number of full-time positions plus the full-time equivalent of the number of part-time positions).

#### Instructional Staff

An occupational category that is comprised of staff who are either: 1) Primarily Instruction or 2) Instruction combined with research and/or public service. The intent of the Instructional Staff category is to include all individuals whose primary occupation includes instruction at the institution.

Full-time equivalent (FTE) positions as of November 1, 2022

335

Non-Instructional Staff

Full-time equivalent (FTE) positions as of November 1, 2022

430

## **Accreditor Approval**



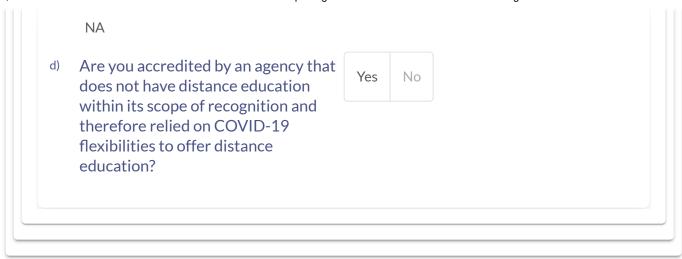
a) Did your institution receive temporary approval from your primary accreditor to offer distance education?



b) Did your institution receive permanent approval from your primary accreditor to offer distance education?



 Provide the name of your institution's primary accreditor that provided temporary and/or permanent approval



Website Policies | API Documentation | Glossary | About the Data | Grantee Help | Data Download ED.gov